Pre-contractual disclosure for the financial products referred to in Article 8, paragraphs 1, 2 and 2a, or Regulation (EU) 2019/2088 and Article 6, first paragraph, of Regulation (EU) 2020/852

### Sustainable

**investment** means an investment in an economic activity that contributes to an environmental or social objective, provided that the investment does not significantly harm any environmental or social objective and that the investee companies follow good governance practices.

The EU Taxonomy is a classification system laid down in Regulation (EU) 2020/852, establishing a list of environmentally sustainable economic activities. That Regulation does not include a list of socially sustainable economic activities. Sustainable investments with an environmental objective might be aligned with the Taxonomy or not.

### **Product name:** DNCA INVEST - CHINA EQUITY **Legal entity identifier:** 213800G3M3BZKWWUH594

### **Environmental and/or social characteristics**

Does this financial product have a sustainable investment objective?			
• Yes	• X No		
<ul> <li>It will make a minimum of sustainable investments with an environmental objective:%</li> <li>in economic activities that qualify as environmentally sustainable under the EU Taxonomy</li> <li>in economic activities that do not qualify as environmentally sustainable under the EU Taxonomy</li> </ul>	<ul> <li>It promotes Environmental/Social (E/S) characteristics and while it does not have as its objective a sustainable investment, it will have a minimum proportion of 20% of sustainable investments</li> <li>with an environmental objective in economic activities that qualify as environmentally sustainable under the EU Taxonomy</li> <li>with an environmental objective in economic activities that do not qualify as environmentally sustainable under the EU Taxonomy</li> <li>with a social objective</li> </ul>		
It will make a minimum of sustainable investments with a social objective:%	It promotes E/S characteristics, but will not make any sustainable investments		



What environmental and/or social characteristics are promoted by this financial product?

The characteristics promoted by the Sub-Fund are governance, environment, social and societal criteria.

The management of the Sub-Fund relies on the proprietary analysis tool on environment, social and governance: ABA (Above and Beyond Analysis).

As part of the promotion of such characteristics, the Sub-Fund will in particular consider the following ESG matters:

- Environment: GHG emissions, airborne pollution, waterborne pollution, water consumption, land use, etc.
- Social: Excessive CEO Compensation, gender inequality, health and safety issues, child labor, etc.

- Governance: Monitoring corruption and bribery, tax avoidance, etc.
- Global ESG quality rating.

In this way, the investment process and resulting stock picking take into account internal scoring with respect to both corporate responsibility and sustainability of companies based on an extra-financial analysis trough a proprietary tool developed internally by the Management Company, with the "best in universe" method. There may be a sector bias.

The Sub-Fund does not use a benchmark for the purpose of attaining the ESG Characteristics promoted by the Sub-Fund.

What sustainability indicators are used to measure the attainment of each of the environmental or social characteristics promoted by this financial product?

The sustainability indicators used by the Sub-Fund are:

- The "Above and Beyond Analysis" ("ABA", the proprietary tool) Corporate Responsibility Score: the main sustainability indicator used by the Sub-Fund is the ABA scoring (see part "Investment Strategy") based on the Corporate Responsibility and divided into four pillars: shareholder responsibility, environmental responsibility, employer responsibility, societal responsibility.
- The Transition to a Sustainable Economy Score: the Management Company complete this analysis by an assessment of companies' exposure to "Transition to a Sustainable Economy". This score is based on five pillars: demographic transition, healthcare transition, economic transition, lifestyle transition and ecologic transition.
- Exposure to UN Sustainable Development Goals: the Management Company assesses for each company the part of revenues linked to one of the 17 Sustainable Development Goals of United Nations.
- Carbon data: carbon footprint (t CO2/m\$ invested) of the Sub-Fund's portfolio.
- Carbon intensity (t CO2/m\$ revenues) of the Sub-Funds' portfolio.
- What are the objectives of the sustainable investments that the financial product partially intends to make and how does the sustainable investment contribute to such objectives?

Not applicable.

•

How do the sustainable investments that the financial product partially intends to make, not cause significant harm to any environmental or social sustainable investment objective?

Not applicable.

- How have the indicators for adverse impacts on sustainability factors been taken into account?

Not applicable.

**Sustainability indicators** measure how the environmental or social characteristics promoted by the financial product are attained.

### Principal adverse

**impacts** are the most significant negative impacts of investment decisions on sustainability factors relating to environmental, social and employee matters, respect for human rights, anticorruption and antibribery matters. - How are the sustainable investments aligned with the OECD Guidelines for Multinational Enterprises and the UN Guiding Principles on Business and Human Rights? Details:

Not applicable.

The EU Taxonomy sets out a "do not significant harm" principle by which Taxonomy-aligned investments should not significantly harm EU Taxonomy objectives and is accompanied by specific EU criteria.

The "do no significant harm" principle applies only to those investments underlying the financial product that take into account the EU criteria for environmentally sustainable economic activities. The investments underlying the remaining portion of this financial product do not take into account the EU criteria for environmentally sustainable economic activities.

Any other sustainable investments must also not significantly harm any environmental or social objectives.



Does this financial product consider principal adverse impacts on sustainability factors?

Yes, \_\_\_\_\_

For Private issuers, the Sub-Fund is taking into account the principal adverse impacts on sustainability factors.

- the Principal Adverse Impact analysis is part of the Corporate Responsibility Rating (See below)
- the Management Company is implementing an Adverse Impact on Sustainability Policy, measuring the PAI. The Policy first intend to monitor the contributions to climate change (CO2 emissions, CO2 intensity, implied temperature) in the context of the "Climate Trajectory" objectives.

Further information may be found in the annual report in respect of the Sub-Fund.

No

The investment strategy guides investment decisions based on factors such as investment objectives and risk tolerance.

### What investment strategy does this financial product follow?

The investment process applied to the Sub-Fund is based on the following three stages:

- Selection of the investment universe combining a financial (quantitative and micro-economic) and extra-financial approach with two successive steps:
- o the selection of issuers pursuant to the financial approach,

• the exclusion of issuers which have a high-risk profile in terms of corporate responsibility (rating below 2/10 in the ESG proprietary tool) or exposed to major controversies. This extra-financial filter excludes a minimum of 20% of issuers based on the extra-financial analysis.

The ABA scoring: proprietary tool of analysis and Corporate Responsibility Rating Corporate responsibility is a useful information's pool used to anticipate companies' risks especially looking at the interplay with their stakeholders: employees, supply chains, clients, local communities, and shareholders..., regardless of the sector of activities.

The ABA analysis of corporate responsibility is broken down into four pillars:

- Shareholders responsibility (board of directors and general management, accounting practices and financial risks, etc.),
- environmental responsibility (environmental footprint of the production chain and product life cycle or responsible supply, energy consumption and water consumption, company CO2 emissions and management of waste, etc.),
- responsibility towards workers ethics and working conditions of the production chain, treatment of employees safety, well-being, diversity, employee representation, wages, quality of products or services sold, etc.) and,
- societal responsibility (Product quality, safety and traceability, respect of local communities and human rights, etc.

Each pillar is rated independently by the Management Company and weighted in accordance to how material it is for the targeted company. Each pillar is broken down into a set of criteria, selected in accordance to the materiality (correlation with the economic performance), which are around 25 in total (as listed in the below table). Those criteria can be quality of board assessment, CEO remuneration, impact on biodiversity, climate policy and energy efficiency, etc.

	Respect for minority	Control structure Poison pill, limitation of votes	
		Size and composition of the ExCom	
	Quality of	Rotation of leaders, checks and	
Shareholder Responsibility	Management	balances	
		Quality of the strategy	
		Independence rate of the Board and	
		its committees	
	Independence of Board and committees	Separation of powers of the	
		CEO/Chair	
		Composition and size of the Board,	
		fees and attendance	
	- CEO compensation	Transparence of compensation	
		Variable compensation consistent	
		with objectives and results	
		ESG criteria in the variable	
		compensation	
	Accounting Risks	History of accounting irregularities	
		250	

		(10 years)
		Change in accounting
		methods/reporting
		Independence of the statutory auditors
		Trust in guidance and transparency
	Quality of financial	Profit warning history
	reporting	Access to management
	Environmental	Environmental Management System
		(EMS) and reporting scope
		Quality and consistency of reporting quantified objectives
		Governance: dedicated director
		Implementation of an energy
		efficiency policy
	Climate policy and	Precise reporting and quantified
	energy efficiency	objectives (scope 1, 2 and 3, CO2
		emissions, carbon intensity)
<b>D</b> ariar ( 1		Perimeter of the environmental
Environmental		certification process
Responsibility	Regulation and	Integration of regulations related to
	certification	the sector
		Revenue associated with green/brow
		activities
		Management of positive contribution
		to biodiversity and reporting
	Impact on biodiversity and externalities	Integration of upstream issues in
		projects
		History of accidents or pollution
		Water consumption
		Waste recycling
		HR's position in the company's
		hierarchy
	Corporate culture and	Leadership and culture type
	HR management	
	HR management	Distribution of full-time employees (FTEs)
	HR management	Distribution of full-time employees
	HR management	Distribution of full-time employees (FTEs)
	HR management	Distribution of full-time employees (FTEs) Employee share ownership
	HR management	Distribution of full-time employees (FTEs) Employee share ownership Establishment of committees and
	HR management	Distribution of full-time employees (FTEs) Employee share ownership Establishment of committees and procedures for hygiene, safety and working conditions
		Distribution of full-time employees (FTEs) Employee share ownership Establishment of committees and procedures for hygiene, safety and working conditions
		Distribution of full-time employees (FTEs) Employee share ownership Establishment of committees and procedures for hygiene, safety and working conditions Workplace accident history, lever of
Employer		Distribution of full-time employees (FTEs) Employee share ownership Establishment of committees and procedures for hygiene, safety and working conditions Workplace accident history, lever of reporting (accident frequency, gravity, number of fatalities)
Employer Responsibility		Distribution of full-time employees (FTEs) Employee share ownership Establishment of committees and procedures for hygiene, safety and working conditions Workplace accident history, lever of reporting (accident frequency, gravity, number of fatalities)
<b>1</b>	Health and safety	Distribution of full-time employees (FTEs) Employee share ownership Establishment of committees and procedures for hygiene, safety and working conditions Workplace accident history, lever of reporting (accident frequency, gravity, number of fatalities) Transparency and scope of indicator
	Health and safety	Distribution of full-time employees (FTEs) Employee share ownership Establishment of committees and procedures for hygiene, safety and working conditions Workplace accident history, lever of reporting (accident frequency, gravity, number of fatalities) Transparency and scope of indicator Quality of social dialogue, average
	Health and safety	Distribution of full-time employees (FTEs) Employee share ownership Establishment of committees and procedures for hygiene, safety and working conditions Workplace accident history, lever of reporting (accident frequency, gravity, number of fatalities) Transparency and scope of indicator Quality of social dialogue, average absenteeism, turnover rates
	Health and safety	Distribution of full-time employees (FTEs) Employee share ownership Establishment of committees and procedures for hygiene, safety and working conditions Workplace accident history, lever of reporting (accident frequency, gravity, number of fatalities) Transparency and scope of indicator Quality of social dialogue, average absenteeism, turnover rates History of employee conflicts
	Health and safety	Distribution of full-time employees (FTEs) Employee share ownership Establishment of committees and procedures for hygiene, safety and working conditions Workplace accident history, lever of reporting (accident frequency, gravity, number of fatalities) Transparency and scope of indicator Quality of social dialogue, average absenteeism, turnover rates History of employee conflicts Quality of working conditions and
<b>1</b>	Health and safety	Distribution of full-time employees (FTEs) Employee share ownership Establishment of committees and procedures for hygiene, safety and working conditions Workplace accident history, lever of reporting (accident frequency, gravity, number of fatalities) Transparency and scope of indicator Quality of social dialogue, average absenteeism, turnover rates History of employee conflicts Quality of working conditions and compliance with legislation
- ·	Health and safety	Distribution of full-time employees (FTEs) Employee share ownership Establishment of committees and procedures for hygiene, safety and working conditions Workplace accident history, lever of reporting (accident frequency, gravity, number of fatalities) Transparency and scope of indicator Quality of social dialogue, average absenteeism, turnover rates History of employee conflicts Quality of working conditions and compliance with legislation Training pan and age pyramid Sector-specific transition issues
<b>1</b>	Health and safety Labor relations and working conditions Training and career	Distribution of full-time employees (FTEs) Employee share ownership Establishment of committees and procedures for hygiene, safety and working conditions Workplace accident history, lever of reporting (accident frequency, gravity, number of fatalities) Transparency and scope of indicator Quality of social dialogue, average absenteeism, turnover rates History of employee conflicts Quality of working conditions and compliance with legislation Training pan and age pyramid Sector-specific transition issues Employee seniority and internal
<b>1</b>	Health and safety Labor relations and working conditions	Distribution of full-time employees (FTEs) Employee share ownership Establishment of committees and procedures for hygiene, safety and working conditions Workplace accident history, lever of reporting (accident frequency, gravity, number of fatalities) Transparency and scope of indicator Quality of social dialogue, average absenteeism, turnover rates History of employee conflicts Quality of working conditions and compliance with legislation Training pan and age pyramid Sector-specific transition issues Employee seniority and internal mobility policy
- ·	Health and safety Labor relations and working conditions Training and career	Distribution of full-time employees (FTEs) Employee share ownership Establishment of committees and procedures for hygiene, safety and working conditions Workplace accident history, lever of reporting (accident frequency, gravity, number of fatalities) Transparency and scope of indicator Quality of social dialogue, average absenteeism, turnover rates History of employee conflicts Quality of working conditions and compliance with legislation Training pan and age pyramid Sector-specific transition issues Employee seniority and internal mobility policy Training budget, number of training
- ·	Health and safety Labor relations and working conditions Training and career	Distribution of full-time employees (FTEs) Employee share ownership Establishment of committees and procedures for hygiene, safety and working conditions Workplace accident history, lever of reporting (accident frequency, gravity, number of fatalities) Transparency and scope of indicator Quality of social dialogue, average absenteeism, turnover rates History of employee conflicts Quality of working conditions and compliance with legislation Training pan and age pyramid Sector-specific transition issues Employee seniority and internal

		teams
	-	Promotion of local managers
	Attractiveness and recruitment	Attractiveness of the sector and the company (Glassdoor rating, average salary/FTE)
	recruitment	Talent attraction program Ability to hire people with key skills
	Product quality, safety and traceability	Product quality control process History of quality defects
		Consumer safety issues Internal or external R&D
	Innovation capacity - and pricing power	management Employees dedicated to R&D, R&D budget
		Pricing power and brand power Supply chain control and model
	Supply chain	(integrated or heavy outsourcing), limitation of cascading suppliers
	management	History of supply chain failure ESG included in the contracts with suppliers
	Customer satisfaction and market share gains	Customer satisfaction monitoring policy, change in market share
Societal Responsibility		Organic growth trends Quality of the B-to-B distribution
		network Customer complaint history
	Respect for local communities and	Respect for human rights, facilitating the right to operate
	human rights	Integration of local communities History of local conflicts
	Cybersecurity & the protection of personal	Use of personal data as a business model
		Protection of sensitive data and privacy
	data	Protection mechanisms against cyber attacks
	Compution and	Governance and corruption prevention process
	Corruption and business ethics	Operations in high-risk countries History of corrupt or unethical
		practices

Moreover, the monitoring of the level of controversy is taken into account directly in the corporate responsibility and may affect the rating.

This in-depth analysis, combining qualitative and quantitative research, leads to a rating out of 10.

# • What are the binding elements of the investment strategy used to select the investments to attain each of the environmental or social characteristics promoted by this financial product?

On one hand, the Sub-Fund implements its strategy within two types of bindings elements: exclusions applied for the Management Company, and exclusions specific to the strategy.

- 1. Exclusions applied for the Management Company:
- Exclusion based on United Nations Global Compact breaches: after analysis and decision by the Management Company, companies are listed by the Management Company on a "worst offenders" list and excluded from all portfolios
- Exclusion related to the Management Company engagement to disinvest in non-conventional oil and gas activities and coal activities based on sector activities, according to the table below:

Activities	Exclusion from March 2022	registered of	Issuers having their registered office in the European Union or in the EOCD		Issuers having their registered office outside of the EOCD	
		Exclusion from December 2027	Exclusion from December 2030	Exclusion from December 2030	Exclusion from December 2040	
Thermal Coal Production	From 10% of the revenues	From 5% of the revenues	Definitive exit (0% of the revenues)	From 5% of the revenues	Definitive exit (0% of the revenues)	
Coal-based electricity generation	From 10% of the revenues	From 5% of the revenues	Definitive exit (0% of the revenues)	From 5% of the revenues	Definitive exit (0% of the revenues)	
Activities		Exclusion from December 2030	Exclusion from December 2040	Exclusion from December 2030	Exclusion from December 2040	
Production of unconventional oil of gas	From 10% of the revenues	From 5% of the revenues	Definitive exit (0% of the revenues)	From 5% of the revenues	Definitive exit (0% of the revenues	

2. Exclusions specific to the strategy followed by the Sub-Fund:

• Exclusions of issuers which have a "Severe Risk" profile in terms of Corporate Responsibility This category represents companies with a Corporate Responsibility Rating below 2 out of 10 within our internal rating.),

• Sectorial Exclusions as defined in the Management Company's "Exclusion Policy"

The above-mentioned applied exclusions which are further detailed in the Management Company's "Exclusion Policy" and "Responsible Investor Policy" are binding and further details thereon are available on the website of the Management Company (<u>https://www.dnca-investments.com/lu/areas-of-expertise/sri</u>). Details of the Sub-Fund's exclusion policy are also available from the Management Company upon request.

Moreover, a strict controversial weapons exclusion and sectorial exclusion policy is implemented and is available on the website of the Management Company (https://www.dnca-investments.com/lu/areas-of-expertise/sri).

## What is the committed minimum rate to reduce the scope of the investments considered prior to the application of that investment strategy?

The Sub-Fund does not apply a minimum rate to reduce the scope of the investments considered prior to the application of the investment strategy. Nevertheless, the achievement of the extra-financial strategy through the Corporate Responsibility and the controversies and sectorial exclusion policy is consequently leading to reduce of the scope of the investment universe.

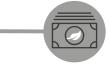
# What is the policy to assess good governance practices of the investee companies?

The Governance is one the assessment axes of the Corporate Responsibility: The Shareholder Responsibility. It is rated out of 10 based on 6 criteria: sound management structures (i.e. the quality of the management the board and committees of the issuer), overall issuers' remuneration of staff (focusing on the CEO's remuneration) and tax compliance (alignment of the tax rate with the local economic presence, presence in tax havens, change in the tax rate over 10 years), a good employee relation, the quality of the financial communication, the accounting risks and the respect for minority shareholders. Around thirty KPIs allow the assessment of the governance practices associated with these 6 criteria. In addition, controversies related to the good governance practices impact the overall rating.

### What is the asset allocation planned for this financial product?

The Sub-Fund intends to invest 80% minimum of its net assets in investments aligned with the environmental and social characteristics. The remaining portion of the Sub-Fund's net assets (#2 Other) will consist of financial derivative instruments, deposits at sight, money market funds, money market instruments and other deposits used for hedging and/or exposure and efficient

**Good governance** practices include sound management structures, employee relations, remuneration of staff and tax compliance.

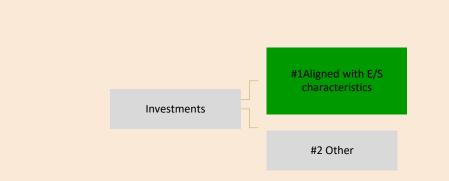


Asset allocation describes the share of investments in specific assets. Taxonomy-aligned activities are expressed as a share of:

- turnover
   reflecting the share
   of revenue from
   green activities of
   investee
   companies

   capital
- expenditure (CapEx) showing the green investments made by investee companies, e.g. for a transition to a green economy.
- operational expenditure (OpEx) reflecting green operational activities of investee companies.

portfolio management purposes as well as deposits at sight, money market funds, money market instruments and other deposits for liquidity purposes.



**#1 Aligned with E/S characteristics** includes the investments of the financial product used to attain the environmental or social characteristics promoted by the financial product.

**#2Other** includes the remaining investments of the financial product which are neither aligned with the environmental or social characteristics, nor are qualified as sustainable investments.

How does the use of derivatives attain the environmental or social characteristics promoted by the financial product?

The Sub-Fund does not invest in financial derivative instruments in order to attain the environmental or social characteristics it promotes by the financial product.



To what minimum extent are sustainable investments with an environmental objective aligned with the EU Taxonomy?

Not applicable

Does the financial product invest in fossil gas and/or nuclear energy related activities that comply with the EU Taxonomy<sup>20</sup>?

	Yes	:			
		In	fossil	gas	In nuclear energy
×	No				
~	INU				

 $<sup>^{20}</sup>$  Fossil gas and/or nuclear related activities will only comply with the EU Taxonomy where they contribute to limiting climate change ("climate change mitigation") and do not significantly harm any EU Taxonomy objective – see explanatory note in the left-hand margin. The full criteria for fossil gas and nuclear energy economic activities that comply with the EU Taxonomy are laid down in Commission Delegated Regulation (EU) 2022/1214.

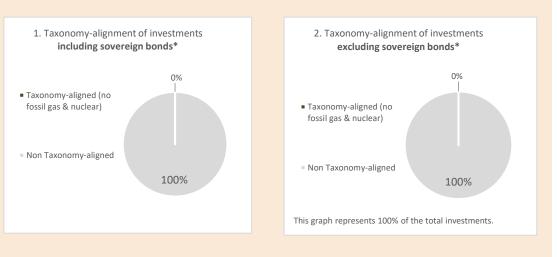
To comply with the EU Taxonomy, the criteria for fossil gas include limitations on emissions and switching to renewable power or low-carbon fuels by the end of 2035. For nuclear energy, the criteria include comprehensive safety and waste management rules.

Enabling activities directly enable other activities to make a substantial contribution to an environmental objective. Transitional activities are activities for which low-carbon alternatives are not yet available and among others have greenhouse gas emission levels corresponding to the best

are sustainable investments with an environmental objective that **do not take into account the criteria** for environmentally sustainable economic activities under the EU Taxonomy.

performance.

The two graphs below show in green the minimum percentage of investments that are aligned with the EU Taxonomy. As there is no appropriate methodology to determine the Taxonomy-alignment of sovereign bonds<sup>\*</sup>, the first graph shows the Taxonomy alignment in relation to all the investments of the financial product including sovereign bonds, while the second graph shows the Taxonomy alignment only in relation to the investments of the financial product other than sovereign bonds.



\* For the purpose of these graphs, 'sovereign bonds' consist of all sovereign exposures.

What is the minimum share of investments in transitional and enabling activities?

0%

What is the minimum share of sustainable investments with an environmental objective that are not aligned with the EU Taxonomy?

Not applicable.

### What is the minimum share of socially sustainable investments?

Not applicable.

### What investments are included under "#2 Other", what is their purpose and are there any minimum environmental or social safeguards?

The Sub-Fund may invest in financial derivative instruments, deposits at sight, money market funds, money market instruments and other deposits included under "#2 Other". Those instruments may be used by the Management Company to manage the liquidity of the portfolio or increasing exposure or to reduce any specific financial risk (for example: currency risk).

There are no specific environmental or social safeguards linked to the use of derivatives and other assets included under #02 Other.



Reference benchmarks are

social

indexes to measure whether the

financial product attains the

environmental or

characteristics that

they promote.

Is a specific index designated as a reference benchmark to determine whether this financial product is aligned with the environmental and/or social characteristics that it promotes?

The reference benchmark of the Sub-Fund does not intend to be consistent with the environmental or social characteristics promoted by the Sub-Fund.

How is the reference benchmark continuously aligned with each of the environmental or social characteristics promoted by the financial product?

N/A

How is the alignment of the investment strategy with the methodology of the index ensured on a continuous basis?

N/A

- How does the designated index differ from a relevant broad market index? N/A
- Where can the methodology used for the calculation of the designated index be found?

N/A



### Where can I find more product specific information online?

More product-specific information can be found on the website: https://www.dnca-investments.com/lu/funds/dnca-invest-china-equity/units/alu2254337632 by clicking on section "Documents" and accessing the ESG information under the sub-section "SRI Documents".