# DNCA INVEST

# **VENASQUO**

## EUROPEAN LONG-HEDGED EQUITIES



#### Investment objective

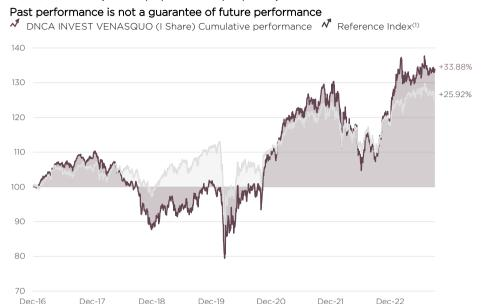
The Sub-Fund seeks to achieve a positive performance higher than the following composite Index: 50% EURO STOXX 50 Net Return + 50% €STR. The investment manager's team will try to reach this target with an average annual volatility around 10% in normal market conditions, throughout the recommended investment period.

To achieve its investment objective, the investment strategy is based on active discretionary management.

#### Financial characteristics

NAV (€) Net assets (€M)	133.88 61
Gross exposure	133.5%
Net exposure (beta adjusted)	53.2% 72.8%
Long positions	33

#### **Performance** (from 28/12/2016 to 29/09/2023)



## Annualised performances and volatilities (%)

(1)50% €STR + 50% EURO STOXX 50 NR

			1 year	3 years	5 years	Since inception
I Share			+23.28	+10.96	+5.96	+4.42
Reference Index			+14.83	+6.37	+3.84	+3.47
I Share - volatility			11.21	13.08	14.29	12.63
Reference Index - volatility			7.91	9.38	10.49	9.48
Cumulative performan	ices (%)					
	1 month 3	3 months	YTD	1 year	3 years	5 years
I Share	-0.19	-0.44	+13.08	+23.28	+36.56	+33.59
Reference Index	-1.25	-1.97	+7.01	+14.83	+20.30	+20.73
Calendar year perform	nances (%	5)				
	2022	2021	2020	2019	2018	2017
I Share	-6.73	+16.24	+8.27	+12.86	-17.38	+8.18
Reference Index	-4.21	+11.11	-0.54	+13.24	-6.16	+4.43

#### Risk profile



corresponds to the lowest level and 7 to the highest

	1 year	3 years	5 years	inception
Sharpe Ratio	2.04	0.85	0.43	0.37
Tracking error	5.71%	5.84%	7.03%	6.43%
Correlation coefficient	0.88	0.92	0.88	0.87
Information Ratio	1.48	0.79	0.30	0.15
Beta	1.24	1.28	1.20	1.16

Main risks: risk relating to discretionary management, equity risk, counterparty risk, risk of capital loss, interest-rate risk, risk related to exchange rate, risk of investing in derivative instruments as well as instruments embedding derivatives, sustainability risk

# DNCA INVEST **VENASQUO**

# EUROPEAN LONG-HEDGED EQUITIES



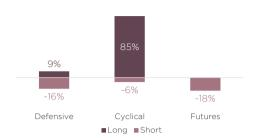
# Main positions

Long	
CRH PLC	7.46%
SOPRA STERIA GROUP	6.80%
STELLANTIS NV	6.29%
COMPAGNIE DE SAINT GOBAIN	5.21%
RELX PLC	5.19%

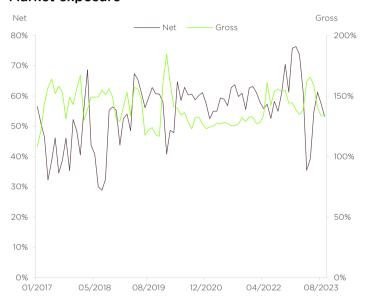
#### Short

EURO STOXX 50	-18.21%
STOXX 600 HPC	-4.97%
STOXX 600 Automobiles & Parts	-4.49%
STOXX 600 Chemicals	-2.95%
STOXX 600 Banks	-2.89%

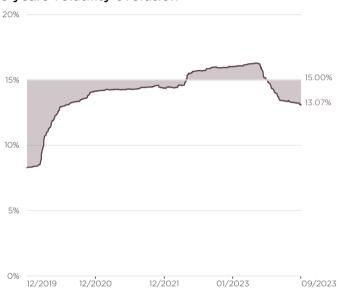
# Segment exposure



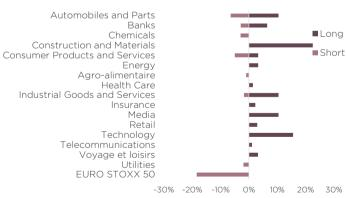
# Market exposure



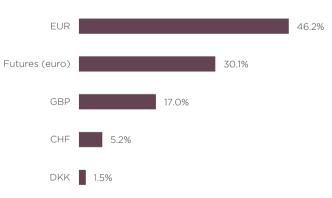
# 3 years volatility evolution



## Sector exposure



# Gross exposure to equities by currency



#### **Performance**



	I Share	Index <sup>(1)</sup>
Worst performance 1 month	-8.88%	-7.92%
Best performance 1 month	13.04%	8.73%
Worst performance 1 quarter	-14.28%	-13.52%
Best performance 1 quarter	12.15%	8.41%
(1)50% €STR + 50% FURO STOXX 50 NR		

# DNCA INVEST **VENASQUO**

## EUROPEAN LONG-HEDGED EQUITIES



# Portfolio managers comments

The markets continued their correction in September, with the Eurostoxx 50 NR down 2.8%. The macroeconomic environment is particularly difficult to read. The United States continues to land softly, while Europe reports deteriorating indicators. Inflation remains the most worrying factor for the markets, as it dictates central bank policies. While the ECB has opened the door to an end to rate hikes, the FED has reopened its door, triggering a wave of nervousness. At the same time, some European countries could start to worry about their financing conditions, given the deficits of most of the continent's countries. The next few weeks and their indicators will be key, with inflation figures under closer scrutiny than ever. The next FED meeting (1er November) will liven up the third-quarter publication season, and will probably take precedence over it among investors. In terms of positioning, investors will have to decide between value, which is positively correlated with high interest rates, and long duration, which is unfavourably correlated with interest rates but which generally offers protection against a slowdown in growth.

The messages delivered by companies in September were broadly in line with those of July. Nevertheless, we note a series of cautious notes from financial analysts on the luxury goods sector. Most of these were technical, pointing to the risk of a slowdown from a high starting point.

In September, VENASQUO fell by -0.19% compared with -1.25% for its benchmark. Stocks that contributed positively included Stellantis, Vinci, Intercontinental and Holcim. Other stocks that outperformed their benchmark were Inditex and Publicis. Stellantis held up well against the impact of the negotiations in the United States, and we share this optimism. It is the most profitable of the volume carmakers, and we believe it will be able to withstand a rise in wages in North America. What's more, the current valuation already incorporates a very unfavourable scenario for the group's future profitability. The month's underperformers to which the fund is exposed are Saint-Gobain, Cap Gemini, Sopra and STM.

Saint-Gobain has probably suffered from the rise in oil prices as the group pursues its initiatives to accelerate its energy transition. Sopra and Cap Gemini suffered slightly from Accenture's results and we believe that the messages delivered by both companies in Q3 will be important. The semiconductor industry is suffering from nervousness about the outlook for the industrial and consumer electronics sectors.

VENASQUO ended the month with 53.2% exposure to its performance indicator.

Text completed on 09/10/2023.



Mathieu Picard



Alexis Albert

# DNCA INVEST VENASQUO

## EUROPEAN LONG-HEDGED EQUITIES



#### Administrative information

Name: DNCA INVEST Venasquo ISIN code (Share I): LU1526313082 SFDR classification: Art.8 Inception date: 28/12/2016

Investment horizon: Minimum 5 years

Currency: Euro

Country of domicile: Luxembourg

Legal form: SICAV

Reference Index: 50% €STR + 50% EURO

STOXX 50 NR

Valuation frequency: Daily

Management company: DNCA Finance

Portfolio Managers: Mathieu PICARD Alexis ALBERT

Minimum investment: 200,000 EUR

Subscription fees: 2% max Redemption fees: -Management fees: 1%

Ongoing charges as of 30/12/2022: 1.14% Performance fees: 20% of the positive performance net of any fees above the index: 50% €STR + 50% EURO STOXX 50

NR

Custodian: BNP Paribas SA - Luxembourg

Branch

Settlement: T+2

Cut off: 12:00 Luxembourg time

#### Legal information

This is an advertising communication. Please refer to the Fund's Prospectus and Key Information Document before making any final investment decision. This document is a promotional document for use by non-professional clients within the meaning of the MIFID II Directive. This document is a simplified presentation tool and does not constitute an offer to subscribe or investment advice. The information presented in this document is the property of DNCA Finance. It may not be distributed to third parties without the prior consent of DNCA Finance. The tax treatment depends on the situation of each, is the responsibility of the investor and remains at his expense. The Document d'Informations Clés and the prospectus must be given to the investor, who must read them prior to any subscription. All the regulatory documents of the sub-fund are available free of charge on the website of the management company www.dnca-investments.com or on written request to dnca@dnca-investments.com or directly to the registered office of the company 19, Place Vendôme - 75001 Paris. Investments in the sub-fund entail risks, in particular the risk of loss of capital resulting in the loss of all or part of the amount initially invested. DNCA Finance may receive or pay a fee or retrocession in relation to the sub-fund(s) presented. DNCA Finance shall in no event be liable to any person for any direct, indirect or consequential loss or damage of any kind whatsoever resulting from any decision made on the basis of information contained in this document. This information is provided for information purposes only, in a simplified manner and may change over time or be modified at any time without notice.

Past performance is not a reliable indicator of future performance.

Sub-fund of DNCA INVEST Investment company with variable capital (SICAV) under Luxembourg law in the form of a Société Anonyme - domiciled at 60 Av. J.F. Kennedy - L-1855 Luxembourg. It is authorised by the Commission de Surveillance du Secteur Financier (CSSF) and subject to the provisions of Chapter 15 of the Law of 17 December 2010.

DNCA Finance is a limited partnership (Société en Commandite Simple) approved by the Autorité des Marchés Financiers (AMF) as a portfolio management company under number GP00-030 and governed by the AMF's General Regulations, its doctrine and the Monetary and Financial Code. DNCA Finance is also a Non-Independent Investment Advisor within the meaning of the MIFID II Directive. DNCA Finance - 19 Place Vendôme-75001 Paris - e-mail: dnca@dnca-investments.com - tel: +33 (0)1 58 62 55 00 - website: www.dnca-investments.com.

Any complaint may be addressed, free of charge, either to your usual contact (within DNCA Finance or within a delegate of DNCA Finance), or directly to the Head of Compliance and Internal Control (RCCI) of DNCA Finance by writing to the company's head office (19 Place Vendôme, 75001 Paris, France).

This product promotes environmental or social characteristics, but does not have as its objective a sustainable investment. It might invest partially in assets that have a sustainable objective, for instance qualified as sustainable according to the EU classification.

This product is subject to sustainability risks as defined in the Regulation 2019/2088 (article 2(22)) by environmental, social or governance event or condition that, if it occurs, could cause an actual or a potential material negative impact on the value of the investment.

If the portfolio investment process can incorporate ESG approach, the portfolio's investment objective is not primarily to mitigate this risk. The sustainability risk management policy is available on the website of the Management Company.

The reference benchmark as defined in the Regulation 2019/2088 (article 2(22)) does not intend to be consistent with the environmental or social characteristics promoted by the fund.

# Glossary

Beta. Measures the average extent to which a fund moves relative to the broader market. The beta of a market is 1. A fund with a beta of more than 1 moves on average to a greater extent than the market. A fund with a beta of less than 1 moves on average to a lesser extent. If beta is a minus number, it is likely that the stock and the market move in opposite directions

GIFECTIONS.

CFD (Contract For Differences). An arrangement made in a futures contract whereby differences in settlement are made through cash payments, rather than the delivery of physical goods or securifies.

Correlation coefficient. The correlation coefficient is a measure of correlation. It is used to determine the relationship between two assets over a given period. A positive coefficient means that the two assets move in the same direction. Conversely, a negative coefficient means that the assets move in the opposite direction. The correlation or decorrelation can be more or less strong and varies between -1 and 1.

be more or less strong and varies between -1 and 1.

Derivatives. The collective name used for a broad class of financial instruments that derive their value from other underlying financial instruments. Futures, options and swaps are all types of derivative.

Sharpe Ratio. A way of measuring the historical risk-adjusted return on an investment. It is the average previous return minus the risk-free return, divided by the standard deviation (a

measure of risk that looks at the diversion of actual returns from expected returns).

Sharpe Ratio. The Sharpe ratio measures the excess return over the risk-free money rate of an asset portfolio divided by the standard deviation of that return. It is therefore a measure of the marginal return per unit of risk. It is used to measure the performance of managers with different risk policies.

Tracking error. Tracking Error is a measure of how closely an investment portfolio follows the index against which it is benchmarked. It is the difference in the return earned by a portfolio and the return earned by the benchmark against which the portfolio is constructed. For example, if a bond portfolio earns a return of 5.15% during a period when the portfolio's benchmark (say, for example, the Lehman Brothers Index) produces a return of 5.06%, the tracking error is .09%, or 9 basis points.



#### Additional notes

This material has been provided for information purposes only to investment service providers or other Professional Clients, Qualified or Institutional Investors and, when required by local regulation, only at their written request. This material must not be used with Retail Investors.

To obtain a summary of investor rights in the official language of your jurisdiction, please consult the legal documentation section of the website (im.natixis.com/intl/intl-fund-documents)

- In the E.U. (outside of the UK and France): Provided by Natixis Investment Managers International or one of its branch offices listed below. Natixis Investment Managers International is a portfolio management company authorized by the Autorité des Marchés Financiers (French Financial Markets Authority AMF) under no. GP 90-009, and a public limited company (société anonyme) registered in the Paris Trade and Companies Register under no. 329 450 738. Registered office: 43 avenue Pierre Mendès France, 75013 Paris. <a href="Italy: Natixis Investment Managers International Succursale Italiana, Registered office: Via San Clemente 1, 20122 Milan, Italy. <a href="Netherlands: Natixis Investment Managers International, Nederlands (Registration number 000050438298). Registered office: Stadsplateau 7, 3521AZ Utrecht, the Netherlands. <a href="Spain: Natixis Investment Managers International">Spain: Natixis Investment Managers International S.A.</a>, Sucursal en España, Serrano n°90, 6th Floor, 28006 Madrid, Spain. <a href="Sweden: Natixis Investment Managers International">Sweden: Natixis Investment Managers International</a>, Nordics Filial (Registration number 516412-8372- Swedish Companies Registration Office). Registered office: Covendrum Stockholm City AB, Kungsgatan 9, 111 43 Stockholm, Box 2376, 103 18 Stockholm, Sweden. <a href="Organization-transformational-tr
- Provided by Natixis Investment Managers S.A. or one of its branch offices listed below. Natixis Investment Managers S.A. is a Luxembourg management company that is authorized by the Commission de Surveillance du Secteur Financier and is incorporated under Luxembourg laws and registered under n. B 115843. Registered office of Natixis Investment Managers S.A.: 2, rue Jean Monnet, L-2180 Luxembourg, Grand Duchy of Luxembourg. Germany: Natixis Investment Managers S.A., Zweigniederlassung Deutschland (Registration number: HRB 88541). Registered office: Senckenberganlage 21, 60325 Frankfurt am Main. Belgium: Natixis Investment Managers S.A., Belgian Branch, Gare Maritime, Rue Picard 7, Bte 100, 1000 Bruxelles, Belgium.
- In Switzerland: provided for information purposes only to Qualified or non-Qualified Investors by Natixis Investment Managers, Switzerland Sàrl, Rue du Vieux Collège 10, 1204 Geneva, Switzerland or its representative office in Zurich, Schweizergasse 6, 8001. Zürich.
- In the British Isles: provided by Natixis Investment Managers UK Limited which is authorised and regulated by the UK Financial Conduct Authority (register no. 190258) registered office: Natixis Investment Managers UK Limited, One Carter Lane, London, EC4V 5ER. When permitted, the distribution of this material is intended to be made to persons as described as follows: in the United Kingdom: this material is intended to be communicated to and/or directed at investment professionals and professional investors only; in Ireland: this material is intended to be communicated to and/or directed at professional investors only; in Guernsey: this material is intended to be communicated to and/or directed at only financial services providers which hold a license from the Guernsey Financial Services Commission; in Jersey: this material is intended to be communicated to and/or directed at only financial services providers which hold a license from the Isle of Man Financial Services Authority or insurers authorised under section 8 of the Insurance Act 2008.
- In the DIFC: Provided in and from the DIFC financial district by Natixis Investment Managers Middle East (DIFC Branch) which is regulated by the DFSA. Related financial products or services are only available to persons who have sufficient financial experience and understanding to participate in financial markets within the DIFC, and qualify as Professional Clients or Market Counterparties as defined by the DFSA. No other Person should act upon this material. Registered office: Unit L10-02, Level 10, ICD Brookfield Place, DIFC, PO Box 506752, Dubai, United Arab Emirates.
- In Taiwan: Provided by Natixis Investment Managers Securities Investment Consulting (Taipei) Co., Ltd., a Securities Investment Consulting Enterprise regulated by the Financial Supervisory Commission of the R.O.C. Registered address: 34F., No. 68, Sec. 5, Zhongxiao East Road, Xinyi Dist., Taipei City 11065, Taiwan (R.O.C.), license number 2020 FSC SICE No. 025, Tel. +886 2 8789 2788.
- In Singapore: Provided by Natixis Investment Managers Singapore Limited (NIM Singapore) having office at 5 Shenton Way, #22-05/06, UIC Building, Singapore 068808 (Company Registration No. 199801044D) to distributors and qualified investors for information purpose only. NIM Singapore is regulated by the Monetary Authority of Singapore under a Capital Markets Services Licence to conduct fund management activities and is an exempt financial adviser. Mirova Division is part of NIM Singapore and is not a separate legal entity. Business Name Registration No. of Mirova: 53431077W. This advertisement or publication has not been reviewed by the Monetary Authority of Singapore.
- In Hong Kong: Provided by Natixis Investment Managers Hong Kong Limited to professional investors for information purpose only.
- In Australia: Provided by Natixis Investment Managers Australia Pty Limited (ABN 60 088 786 289) (AFSL No. 246830) and is intended for the general information of financial advisers and wholesale clients only.
- In New Zealand: this document is intended for the general information of New Zealand wholesale investors only. This is not a regulated offer for the purposes of the Financial Markets Conduct Act 2013 (FMCA) and is only available to New Zealand investors who have certified that they meet the requirements in the FMCA for wholesale investors. Natixis Investment Managers Australia Pty Limited is not a registered financial service provider in New Zealand.
- In Colombia: Provided by Natixis Investment Managers International Oficina de Representación (Colombia) to professional clients for informational purposes only as permitted under Decree 2555 of 2010. Any products, services or investments referred to herein are rendered exclusively outside of Colombia. This material does not constitute a public offering in Colombia and is addressed to less than 100 specifically identified investors.
- In Latin America: Provided by Natixis Investment Managers International.
- In Chile: Esta oferta privada se inicia el día de la fecha de la presente comunicación. La presente oferta se acoge a la Norma de Carácter General N° 336 de la Superintendencia de Valores y Seguros de Chile. La presente oferta versa sobre valores no inscritos en el Registro de Valores o en el Registro de Valores Extranjeros que lleva la Superintendencia de Valores y Seguros, por lo que los valores sobre los cuales ésta versa, no están sujetos a su fiscalización. Que por tratarse de valores no inscritos, no existe la obligación por parte del emisor de entregar en Chile información pública respecto de estos valores. Estos valores no podrán ser objeto de oferta pública mientras no sean inscritos en el Registro de Valores correspondiente.
- In Mexico: Provided by Natixis IM Mexico, S. de R.L. de C.V., which is not a regulated financial entity, securities intermediary, or an investment manager in terms of the Mexican Securities Market Law (Ley del Mercado de Valores) and is not registered with the Comisión Nacional Bancaria y de Valores (CNBV) or any other Mexican authority. Any products, services or investments referred to herein that require authorization or license are rendered exclusively outside of Mexico. While shares of certain ETFs may be listed in the Sistema Internacional de Cotizaciones (SIC), such listing does not represent a public offering of securities in Mexico, and therefore the accuracy of this information has not been confirmed by the CNBV. Natixis Investment Managers is an entity organized under the laws of France and is not authorized by or registered with the CNBV or any other Mexican authority. Any reference contained herein to "Investment Managers" is made to Natixis Investment Managers and/or any of its investment management subsidiaries, which are also not authorized by or registered with the CNBV or any other Mexican authority.
- In Uruguay: Provided by Natixis Investment Managers Uruguay S.A., a duly registered investment advisor, authorised and supervised by the Central Bank of Uruguay. Office: San Lucar 1491, Montevideo, Uruguay, CP 11500. The sale or offer of any units of a fund qualifies as a private placement pursuant to section 2 of Uruguayan law 18,627.
- In Brazil: Provided to a specific identified investment professional for information purposes only by Natixis Investment Managers International. This communication cannot be distributed other than to the identified addressee. Further, this communication should not be construed as a public offer of any securities or any related financial instruments. Natixis Investment Managers International is a portfolio management company authorized by the Autorité des Marchés Financiers (French Financial Markets Authority AMF) under no. GP 90-009, and a public limited company (société anonyme) registered in the Paris Trade and Companies Register under no. 329 450 738. Registered office: 43 avenue Pierre Mendès France, 75013 Paris.

The above referenced entities are business development units of Natixis Investment Managers, the holding company of a diverse line-up of specialised investment management and distribution entities worldwide. The investment management subsidiaries of Natixis Investment Managers conduct any regulated activities only in and from the jurisdictions in which they are licensed or authorised. Their services and the products they manage are not available to all investors in all jurisdictions. It is the responsibility of each investment service provider to ensure that the offering or sale of fund shares or third party investment services to its clients complies with the relevant national law.



Investors should consider the investment objectives, risks and expenses of any investment carefully before investing. The analyses, opinions, and certain of the investment themes and processes referenced herein represent the views of the portfolio manager(s) as of the date indicated. These, as well as the portfolio holdings and characteristics shown, are subject to change. There can be no assurance that developments will transpire as may be forecasted in this material. The analyses and opinions expressed by external third parties are independent and does not necessarily reflect those of Natixis Investment Managers. Although Natixis Investment Managers believes the information provided in this material to be reliable, including that from third party sources, it does not guarantee the accuracy, adequacy, or completeness of such information. May not be redistributed, published, or reproduced, in whole or in part. Amounts shown are expressed in USD unless otherwise indicated. Natixis Investment Managers may decide to terminate its marketing arrangements for this fund in accordance with the relevant legislation.